Name

UNIVERSITY OF CAMBRIDGE INTERNATIONAL EXAMINATIONS General Certificate of Education Ordinary Level

AGRICULTURE 5038/03

Paper 3 Practical Test

May/June 2004

1 hour 15 minutes

Candidates answer on the Question Paper.

Additional Materials: As listed in Instructions to Supervisors

READ THESE INSTRUCTIONS FIRST

Write your name, Centre number and candidate number in the spaces provided at the top of this page. Write in dark blue or black pen in the spaces provided on the Question Paper. You may use a soft pencil for any diagrams, graphs or rough working. Do not use staples, paper clips, highlighters, glue or correction fluid.

Answer all questions.

The number of marks is given in brackets [] at the end of each question or part question.

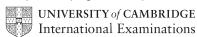
If you have been given a label, look at the details. If any details are incorrect or missing, please fill in your correct details in the space given at the top of this page.

Stick your personal label here, if provided.

For Examiner's Use			
1			
2			
3			
Total			

This document consists of 6 printed pages, a Supervisor's Report and 1 blank page.

SP (SC) S62329/4 © UCLES 2004



[Turn over

Answer all the questions.

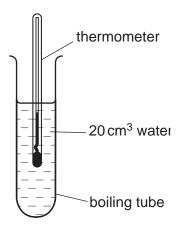
Write your answers in the spaces provided.

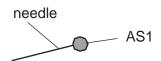
1 AS1 is an energy providing food for livestock

You are going to find the energy content of AS1 by burning it.

AS1 has been mounted on a needle for you.

- Place 20 cm³ of cold water into a clean boiling tube.
- Fasten the boiling tube into place using a clamp stand, boss and clamp.
- Use a second boss and clamp to position **AS1** 4 cm below the boiling tube.





Take the temperature of the water using the thermometer and record it in the table below.

- Loosen the boss holding the needle so that **AS1** can be turned away from under the boiling tube.
- Using a Bunsen burner, heat AS1 until it will stay alight.
- Carefully replace AS1 under the boiling tube.
- Gently stir the water using the thermometer, but do not let the thermometer touch the bottom of the boiling tube.

Record the highest temperature of the water.

(a) (i) Complete the results table.

tΔ	m	na	rat			0	\cap
11) H	171	u	-		١.

temperature of water before heating	
highest temperature of water	
temperature rise	
24	00/0/14/1/04

[2]

© UCLES 2004 5038/3/M/J/04

	(ii)	Why was the water stirred?
		[1]
	(iii)	Why was it important not to touch the boiling tube with the thermometer?
		[2]
(b)		varm 1 cm ³ of water by 1 °C requires 4.2 joules of energy varm 20 cm ³ of water by 1 °C requires 20 x 4.2 joules = 84 joules
		culate how many joules were released by AS1 during this experiment. Show your king.
		[2]
		[3]
(c)	Sug	contains much more energy than you were able to measure in this experiment. gest two ways in which energy could have been lost in this experiment. For each rgy loss, suggest how the experiment could have been improved.
	ene	rgy loss 1
	imp	rovement 1
	ene	rgy loss 2
	imp	rovement 2
		[4]
		[Total :12]

2 AS2 and AS3 are leaves from two plants of the same species.

(a)

- Place AS2 into a test tube and add enough water to cover the leaf.
- Place the test tube in the water bath.
- After four minutes, carefully remove AS2 from the test tube, before emptying the water.

Repeat this process with AS3.

(i)	Suggest how the cells in AS2 may have been changed by the heating process.
	[1]
•	Replace AS2 in the test tube and cover AS2 with ethanol. Place the test tube in the water bath and leave it for 15 minutes.
Repeat t	his process with AS3.
You sho	ould begin Question 3 while the test tubes are in the water bath.
After 15 tube.	minutes, remove the test tube from the water bath and remove AS2 from the test
Repeat t	his process with AS3.
(ii)	Describe how AS2 has been changed by heating in ethanol.
	[1]
Rinse A s	S2 in water to remove the ethanol and then lay AS2 on to a white tile.
Repeat t	his process with AS3.
(iii)	Describe how AS2 has been changed by rinsing it.
	[1]

© UCLES 2004 5038/3/M/J/04

Cover AS2 and AS3 with iodine solution and leave for one minute.

(b)	(i)	Draw a	table to show the	e results of addir	ng iodine solution.

		[3]
(ii)	What is your conclusion from these tests?	
		[1]
(iii)	Suggest a reason for your conclusion	
		[1]
	[Tota	

[Total: 10]

- 3 AS4 and AS5 are two samples of soil.
 - Place 1 cm depth of AS4 into the bottom of a test tube.
 - Add about 1 cm depth of barium sulphate powder.
 - Add 2 cm depth of distilled water to the test tube and then 2 cm depth of soil pH indicator.
 - Shake the test tube so that all the contents are mixed together.
 - Note the colour of the mixture in the test tube in the table below
 - Let the test tube stand for 2 minutes to allow a coloured solution to appear.
 - Compare the colour against a pH chart.

(a) (i)	Why is it important that distilled water is used rather than tap water?			
(ii)	[2] Why is the barium sulphate powder added to the test tube?			
(iii)	Complete the table below with the colour changes and the pH of each sample.			
Sample		AS4	AS5	
colour of m	nixture before settling			
colour of so	olution after settling of mixture			
oH of samp	ole			
			[4]	
(b) (i)	How can soils be treated to reduce their acidity?			
			[1]	
(ii)	How can soil acidity reduce the yield of a crop?			
			[2]	

Every reasonable effort has been made to trace all copyright holders where the publishers (i.e UCLES) are aware that third-party material has been reproduced. The publishers would be pleased to hear from anyone whose rights we have unwittingly infringed.

University of Cambridge International Examinations is part of the University of Cambridge Local Examinations Syndicate (UCLES), which is itself a department of the University of Cambridge.

© UCLES 2004

BLANK PAGE

SUPERVISOR'S REPORT

*The Supervisor or Teacher responsible for the subject is asked to answer the following questions. 1 Was any difficulty experienced in providing the necessary materials? Give brief details. 2 Did the candidate experience any difficulty during the course of the examination? If so, give brief details. Reference should be made to (a) difficulties arising from faulty specimens; (b) accidents to apparatus or materials; (c) any information that is likely to assist the Examiner, especially if this cannot be discovered from the scripts. Identity of plant leaf used in question 2. (AS2/3) 3 pH of soil **AS4** pH of soil **AS5** Declaration to be signed by the Principal, and completed on the top script from the Centre.

The preparation of the Practical Test has been carried out so as to fully maintain the security of the

Signed......

Centre Number School School

*Information that applies to all candidates need only be given once.

© UCLES 2004 5038/3/M/J/04

examination.